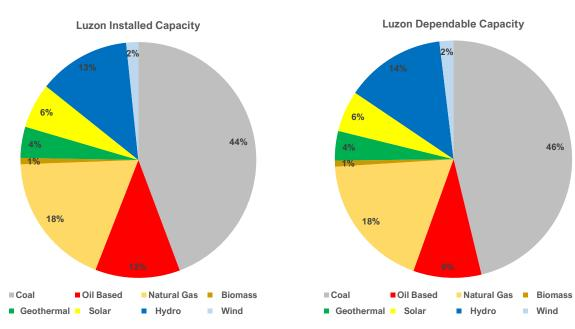
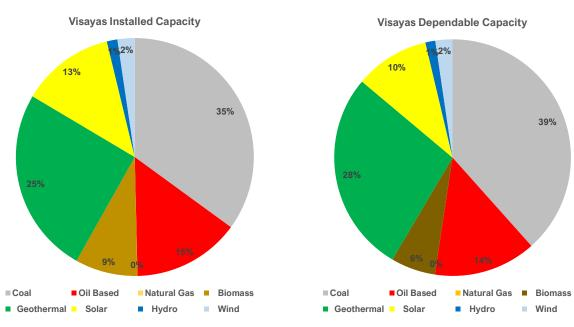
	LUZON					
FUEL TYPE	Capac	ity (MW)	Percent Share (%)			
	Installed	Dependable	Installed	Dependable		
Coal	8,942	8,193	44.3	46.2		
Oil Based	2,354	1,648	11.7	9.3		
Diesel	937	803	4.6	4.5		
Oil Thermal	650	305	3.2	1.7		
Gas Turbine	767	540	3.8	3.0		
Natural Gas	3,731	3,281	18.5	18.5		
Renewable Energy	5,168	4,613	25.6	26.0		
Biomass	175	145	0.9	0.8		
Biomass	167	142	0.8	0.8		
Waste to Energy (WTE)	8	3	0.0	0.0		
Geothermal	865	714	4.3	4.0		
Solar	1,244	995	6.2	5.6		
Behind-the-Meter (BTM)	46	37	0.2	0.2		
Ground-Mounted	1,198	958	5.9	5.4		
Hydro	2,548	2,422	12.6	13.7		
Impounding Hydro	1,418	1,366	7.0	7.7		
Pumped Hydro	736	720	3.6	4.1		
Run-of-River (ROR)	394	336	2.0	1.9		
Wind	337	337	1.7	1.9		
Onshore Wind	337	337	1.7	1.9		
Off-shore Wind (OSW)	0	0	0.0	0.0		
TOTAL	20,195	17,735	100.0	100.0		
Energy Storage System (ESS)	363	341				
Battery ESS	363	341				
Hybrid ESS	0	0				

		LUZON				
TYPE OF CONNECTION	Capacity (MW)		Percent	Share (%)		
	Installed	Dependable	Installed	Dependable		
Grid Connected	19,282	17,112	95.5	96.5		
Embedded	913	623	4.5	3.5		
TOTAL	20,195	17,735	100.0	100.0		
Energy Storage System (ESS)	363	341				
Battery ESS	363	341				
Hybrid ESS	0	0				



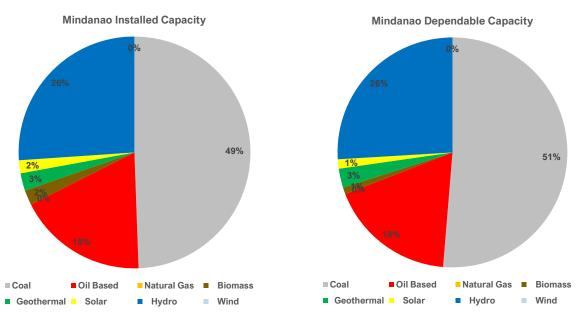
	VISAYAS				
FUEL TYPE	Capac	ity (MW)	Percent Share (%)		
	Installed	Dependable	Installed	Dependable	
Coal	1,346	1,233	35.0	38.4	
Oil Based	561	450	14.6	14.0	
Diesel	550	439	14.3	13.7	
Oil Thermal	11	11	0.3	0.3	
Gas Turbine	0	0	0.0	0.0	
Natural Gas	1	0	0.0	0.0	
Renewable Energy	1,933	1,529	50.3	47.6	
Biomass	326	195	8.5	6.1	
Biomass	326	195	8.5	6.1	
Waste to Energy (WTE)	0	0	0.0	0.0	
Geothermal	975	888	25.4	27.6	
Solar	487	327	12.7	10.2	
Behind-the-Meter (BTM)	0	0	0.0	0.0	
Ground-Mounted	487	327	12.7	10.2	
Hydro	55	44	1.4	1.4	
Impounding Hydro	0	0	0.0	0.0	
Pumped Hydro	0	0	0.0	0.0	
Run-of-River (ROR)	55	44	1.4	1.4	
Wind	90	75	2.3	2.3	
Onshore Wind	90	75	2.3	2.3	
Off-shore Wind (OSW)	0	0	0.0	0.0	
TOTAL	3,842	3,212	100.0	100.0	
Energy Storage System (ESS)	129	122	_		
Battery ESS	129	122			
Hybrid ESS	0	0			

		VISAYAS			
TYPE OF CONNECTION	Capac	Capacity (MW)		Share (%)	
	Installed	Dependable	Installed	Dependable	
Grid Connected	3,708	3,093	96.5	96.3	
Embedded	134	119	3.5	3.7	
TOTAL	3,842	3,212	100.0	100.0	
Energy Storage System (ESS)	129	122			
Battery ESS	129	122			
Hybrid ESS	0	0			



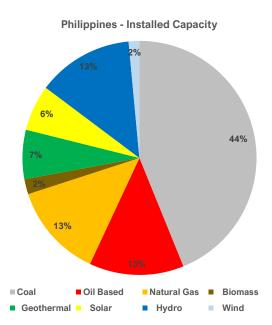
		MINDANAO					
FUEL TYPE	Capac	ity (MW)	Percent Share (%)				
	Installed	Dependable	Installed	Dependable			
Coal	2,268	2,041	49.4	51.3			
Oil Based	833	708	18.2	17.8			
Diesel	833	708	18.2	17.8			
Oil Thermal	0	0	0.0	0.0			
Gas Turbine	0	0	0.0	0.0			
Natural Gas	0	0	0.0	0.0			
Renewable Energy	1,487	1,229	32.4	30.9			
Biomass	95	37	2.1	0.9			
Biomass	95	37	2.1	0.9			
Waste to Energy (WTE)	0	0	0.0	0.0			
Geothermal	112	106	2.4	2.7			
Solar	84	52	1.8	1.3			
Behind-the-Meter (BTM)	0	0	0.0	0.0			
Ground-Mounted	84	52	1.8	1.3			
Hydro	1,196	1,033	26.1	26.0			
Impounding Hydro	747	619	16.3	15.6			
Pumped Hydro	0	0	0.0	0.0			
Run-of-River (ROR)	450	414	9.8	10.4			
Wind	0	0	0.0	0.0			
Onshore Wind	0	0	0.0	0.0			
Off-shore Wind (OSW)	0	0	0.0	0.0			
TOTAL	4,588	3,978	100.0	100.0			
Energy Storage System (ESS)	119	116					
Battery ESS	70	67					
Hybrid ESS	49	49					

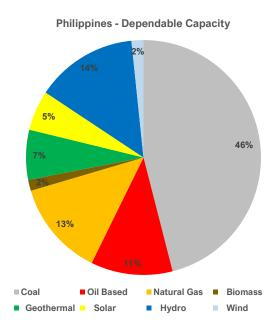
		MINDANAO				
TYPE OF CONNECTION	Capac	Capacity (MW)		Share (%)		
	Installed	Dependable	Installed	Dependable		
Grid Connected	3,763	3,290	82.0	82.7		
Embedded	825	688	18.0	17.3		
TOTAL	4,588	3,978	100.0	100.0		
Energy Storage System (ESS)	119	116				
Battery ESS	70	67				
Hybrid ESS	49	49				



		PHILIPPINES					
FUEL TYPE	Capac	ity (MW)	Percent Share (%)				
	Installed	Dependable	Installed	Dependable			
Coal	12,556	11,467	43.9	46.0			
Oil Based	3,748	2,806	13.1	11.3			
Diesel	2,320	1,951	8.1	7.8			
Oil Thermal	661	316	2.3	1.3			
Gas Turbine	767	540	2.7	2.2			
Natural Gas	3,732	3,281	13.0	13.2			
Renewable Energy	8,588	7,370	30.0	29.6			
Biomass	595	378	2.1	1.5			
Biomass	587	374	2.1	1.5			
Waste to Energy (WTE)	8	3	0.0	0.0			
Geothermal	1,952	1,708	6.8	6.9			
Solar	1,815	1,374	6.3	5.5			
Behind-the-Meter (BTM)	46	37	0.2	0.1			
Ground-Mounted	1,769	1,337	6.2	5.4			
Hydro	3,799	3,499	13.3	14.0			
Impounding Hydro	2,164	1,985	7.6	8.0			
Pumped Hydro	736	720	2.6	2.9			
Run-of-River (ROR)	899	794	3.1	3.2			
Wind	427	412	1.5	1.7			
Onshore Wind	427	412	1.5	1.7			
Off-shore Wind (OSW)	0	0	0.0	0.0			
TOTAL	28,625	24,925	100.0	100.0			
Energy Storage System (ESS)	611	579					
Battery ESS	562	530					
Hybrid (Diesel-Battery System)	49	49					

		PHILIPPINES				
TYPE OF CONNECTION	Capac	ity (MW)	Percent	Share (%)		
	Installed	Dependable	Installed	Dependable		
Grid Connected	26,753	23,495	93.5	94.3		
Embedded	1,872	1,429	6.5	5.7		
TOTAL	28,625	24,925	100.0	100.0		
Energy Storage System (ESS)	611	579				
Battery ESS	562	530				
Hybrid ESS	49	49				





Note:

Excluding off-grid generators

Released as of 10 June 2024

Installed Capacity - nameplate capacity; full-load continuous gross capacity of a unit under specified conditions, as calculated from the electric generator nameplate based on the rated power factor.

Dependable Capacity - maximum capacity when modified for ambient limitations for a specified period of time, such as a month or a season.

Installed and Dependable Capacity values may be updated as necessary.

GRID	Capaci	ty (MW)	Percent Share (%)	
GRID	Installed	Dependable	Installed	Dependable
LUZON	20,195	17,735	70.6	71.2
VISAYAS	3,842	3,212	13.4	12.9
MINDANAO	4,588	3,978	16.0	16.0
TOTAL	28,625	24,925	100.0	100.0